

Kylie Mills, Manager of Scheduling and Phone Triage Krista Bennett, Manager of Clinical Operations Alison Beber, Revenue Cycle Analyst





©2018 General Electric Company

The results expressed in this document may not be applicable to a particular site or installation and individual results may vary. This document and its contents are provided to you for informational purposes only and do not constitute a representation, warranty or performance guarantee. GE disclaims liability for any loss, which may arise from reliance on or use of information, contained in this document. All illustrations are provided as fictional examples only. Your product features and configuration may be different than those shown. Information contained herein is proprietary to GE. No part of this publication may be reproduced for any purpose without written permission of GE.

DESCRIPTIONS OF FUTURE FUNCTIONALITY REFLECT CURRENT PRODUCT DIRECTION, ARE FOR INFORMATIONAL PURPOSES ONLY AND DO NOT CONSTITUTE A COMMITMENT TO PROVIDE SPECIFIC FUNCTIONALITY. TIMING AND AVAILABILITY REMAIN AT GE'S DISCRETION AND ARE SUBJECT TO CHANGE AND APPLICABLE REGULATORY CLEARANCE.

GE, the GE Monogram, Centricity, and imagination at work are trademarks of General Electric Company.

All other product names and logos are trademarks or registered trademarks of their respective companies.

General Electric Company, by and through its GE Healthcare division.





Ortho NorthEast

- An Orthopedic practice founded in 1962
- 14 locations throughout northeast Indiana
- 79 Providers
 - 35 Physicians
 - 30 Advanced Practitioners
 - 14 CRNAs
- Part Ownership of
 - Orthopedic Hospital
 - Surgery Center
 - MRI
 - PT





Objectives

Learn how Ortho NorthEast implemented an Ortho Walk in Clinic

 Discover how we use reports derived from data through GE Centricity to determine the quality of the Walk in Clinic

Understand how we use our Centricity for our appointment scheduling triage form





Pre Clinic Conversations

- Goals
- Staffing
- Clinic Space
- Guidelines
- Advertising
- Reporting







Goals

- Capture New Patients
 - More convenient options
 - Better accessibility
- Stay competitive







Timeline

February 2016 – Opening Day

Urgent/Acute Clinic

1 Location, 1 Provider

3 days/week

April 2016


1 Location, 2 Providers

5 days/week

January 2017-Present

2 Locations, 4 Providers (2 PRN)








Staffing

- 4 Providers
- 2 PRN
- Emergency Coverage
- 12 hour shifts
- Hourly vs Salary (incentive)
- Schedule
- Vacation coverage
- Pop up Day







Staffing

- Clinical
- X-Ray
- Front Desk
- Security

- Cast Tech
- Phones/Operator
- IT/Tech Support
- Pre-Cert/Billing







Clinic Space

- New space vs existing space
- Separate entrance
- 2 Rooms
- Locations







Pre Clinic Conversations

- Goals
- Staffing
- Clinic Space
- Guidelines
- Advertising
- Reporting







Basics

- Hours
 - 8AM-8PM
 - Monday-Friday
- Lunch coverage
- Will See/Won't See
- Scheduling
 - Triage Form
 - Templates
 - Follow Up Appointments
 - Supervising Physician





What OrthoNOW Does NOT See

- Chronic pain management schedule an appointment
- Work-related injuries unless there is a note in PM/ EMR pre-approving
 - o If no note, patient must have employer call office to provide authorization

Concussion

- o The patient will be provided a handout by Front Office staff with his options:
 - He can go to an ER, a Redi-Med, or a Parkview First Care evening clinic
 - If patient is an athlete from an ONE school, the patient can decide to schedule with Dr.
 Mattox the next day; otherwise, Dr. Mattox will not see
 - . The handout will include signs to look for that will trigger emergency treatment
- Front office staff will place note in the chart documenting the handout was given and discussed with the patient

Injuries/conditions that need ER treatment, such as:

- Open fractures
- Head trauma/ injury
- Cuts and wounds, deep lacerations, excessive bleeding from an injury, however if patient presents with these injuries:
 - · Provider should render as much emergency care as possible until EMS arrives
 - OR Provider should determine:
 - The patient is stable enough to leave ONE and go to ER
 - Mode of transportation to ER (EMS/ driving themselves or a friend)

OrthoNOW does not see the following situations:

- Who cannot pay copays and prepayments prior to being seen (document in EMR)
 - If patient does not have copay/ prepay, must schedule with the subspecialty, or they can come back with payment
 - o Copay can be waived in certain situations (use your best judgment... MUST BE RECORDED)
 - Prepay can be waived ONLY IF patient is referred by Parkview ER
 - If ref by any other facility or self, schedule NEXT DAY
- <u>Terminated</u> patients, or any patient with ANY kind of alert note restricting access to ONE give Patient Support Services Team card (see following on how to handle/ document)
- <u>Follow up from OrthoNOW</u> (with exception of buckle fractures, follow up infections, or at patient's request for an evening appt)
- Follow up from a test ordered by an OrthoNOW provider (schedule with AP in that specialty)
- Does not do epidural steroid injections

■ Specific conditions

- No boil
- No nose injuries
- · No ingrown toenails/ diabetic foot care
- No nail issues of any kind
- No non-orthopaedic medical problems
- · No deformity of the ankle, knee, elbow or shoulder
- No burn
- No rib contusions/ fractures
- No animal bites
- If patient has an upcoming appointment but symptoms are worsening, try Midlevel for that body part if in building that day, if not, place on WIC schedule
- Will send any patient back that has been referred by one of our physicians or has been placed on the schedule by an ONE staff member / scheduler.





Will See / Won't See



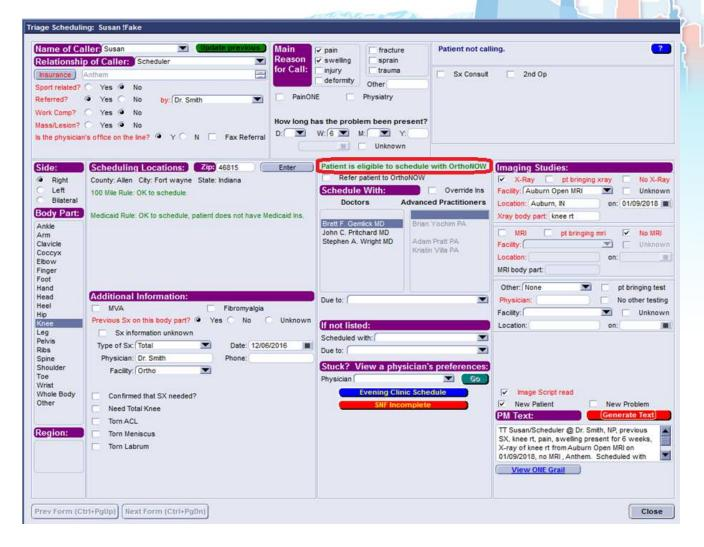
Billing & Insurance

- No Insurance
- Pre-Cert
- E&M Charges



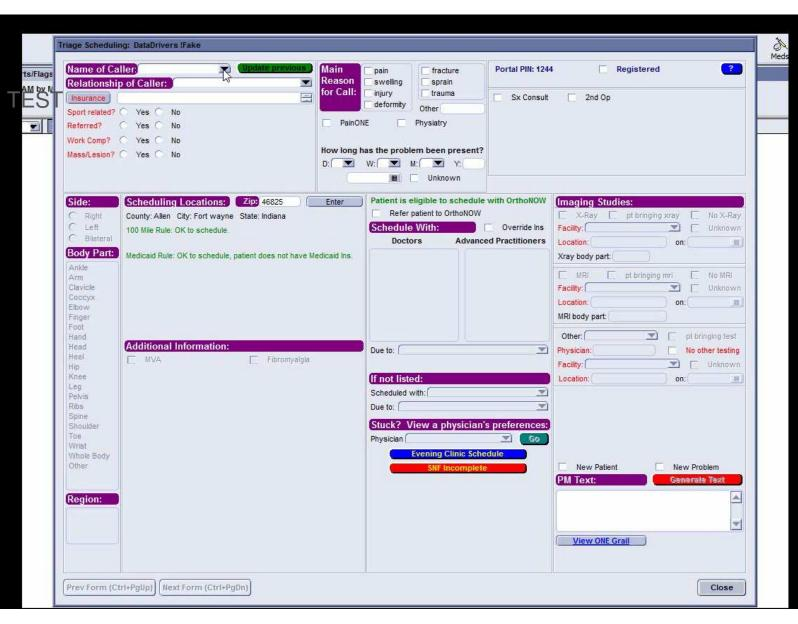


Triage Scheduling Form

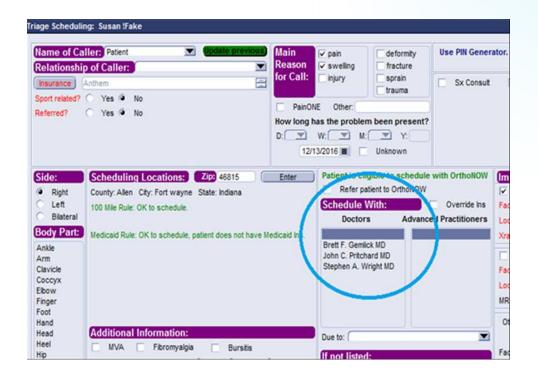


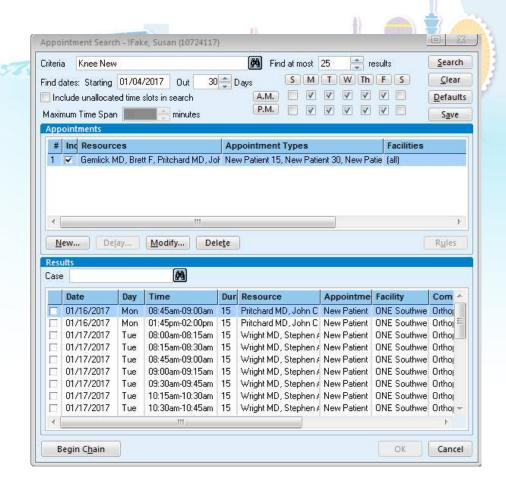






Triage & Centricity PM Scheduling





Templates

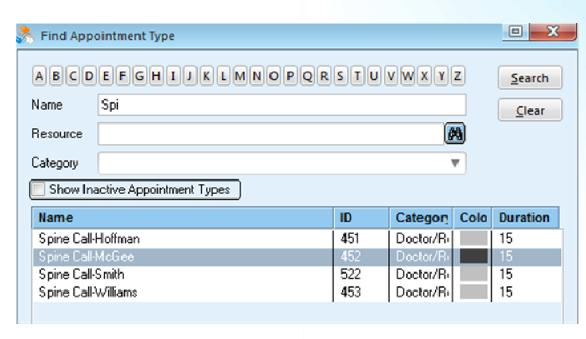
7:45 am	
8:00 am	New Patient or Recheck 15 <15>
8:15 am	New Patient or Recheck 15 <15>
8:30 am	Walk-In <15>
8:45 am	New Patient or Recheck 15 <15>
9:00 am	Walk-In <15>
9:15 am	New Patient or Recheck 15 <15>
9:30 am	Walk-In <15>
9:45 am	New Patient or Recheck 15 <15>
10:00 am	Walk-In <15>
10:15 am	New Patient or Recheck 15 <15>
10:30 am	Walk-In <15>
10:45 am	New Patient or Recheck 15 <15>
11:00 am	Walk-In <15>
11:15 am	New Patient or Recheck 15 <15>
11:30 am	Walk-In <15>
11:45 am	New Patient or Recheck 15 <15>
12:00 pm	Walk-In <15>
12:15 pm	New Patient or Recheck 15 <15>
12:30 pm	Walk-In <15>
12:45 pm	New Patient or Recheck 15 <15>
1:00 pm	Walk-In <15>
1:15 pm	Walk-In <15>
1:30 pm	Lunch - 15 <15>

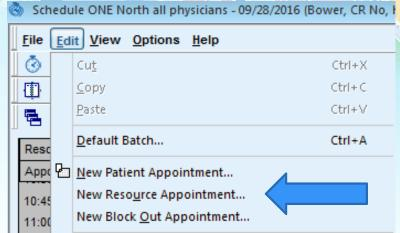
	CONTRACTOR STATE
8:00 am	OrthoNOW <15>
8:15 am	OrthoNOW <15>
8:30 am	New Patient or Recheck 15 <15>
8:45 am	OrthoNOW <15>
9:00 am	OrthoNOW <15>
9:15 am	OrthoNOW <15>
9:30 am	OrthoNOW <15>
9:45 am	New Patient or Recheck 15 <15>
10:00 am	OrthoNOW <15>
10:15 am	OrthoNOW <15>
10:30 am	OrthoNOW <15>
10:45 am	OrthoNOW <15>
11:00 am	New Patient or Recheck 15 <15>
11:15 am	OrthoNOW <15>
11:30 am	OrthoNOW <15>
11:45 am	OrthoNOW <15>
12:00 pm	OrthoNOW <15>
12:15 pm	OrthoNOW <15>
12:30 pm	OrthoNOW <15>
12:45 pm	OrthoNOW <15>
1:00 pm	OrthoNOW <15>
1:15 pm	OrthoNOW <15>
1:30 pm	Lunch - 15 <15>

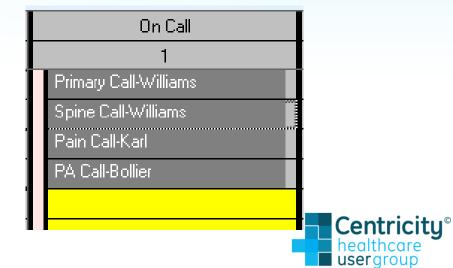




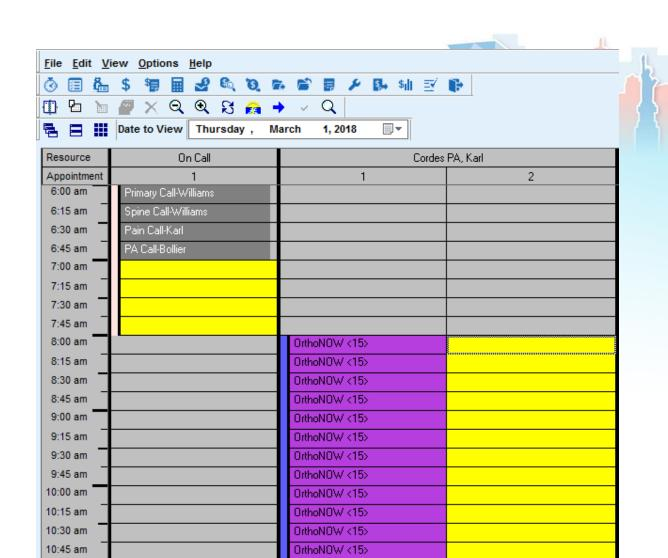
On Call / Responsible Provider















ONE - ON CALL CALENDAR

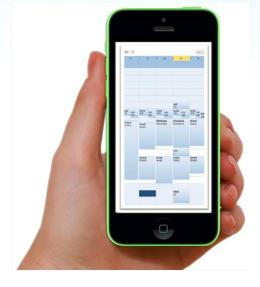
February			March 2018			April
Sun	Mon	Tue	Wed	Thu	Fri	Sat
25	26	27	28	PA-Bollier Primary-Williams (Change) Spine-Williams (Change) Pain-Karl	PA-Yochim (Change) Primary-Conner (Change) Spine-Ghori Pain-Karl	PA-King (7a - 7p Change) PA-Lanning (7p - 7a Change) Primary-Conner (Change) Spine-Ghori Pain-Karl Trauma-Vitale
PA-Gaisford (7a - 7p Change) PA-Fordyce (7p - 7a) Primary-Conner (Change) Spine-Ghori Pain-Karl Trauma-Vitale	5 PA-Pratt Primary-Gemlick (Change) Spine-Ghori Pain-Kulkarni Week 2	6 PA-Roach Primary-Lee Spine-Ghori Pain-Kulkarni	7 PA-Akers (Change) Primary-Harris (Change) Spine-Ghori Pain-Kulkarni	PA-Chambers (Change) Primary-Berghoff (Change) Spine-McGee (Change) Pain-Kulkarni	9 PA-Steele Primary-Pritchard (Change) Spine-McGee Pain-Kulkarni	10 PA-McCarty (7a - 7p Change) PA-Lanning (7p - 7a) Primary-Pritchard (Change) Spine-McGee Pain-Kulkarni Trauma-Heisler
PA-Nehls (1p - 7p Change) PA-Villa (7a - 1p Change) PA-Pratt (7p - 7a) Primary-Pritchard (Change) Spine-McGee Pain-Kulkarni Trauma-Heisler	PA-Yochim Primary-Hamlet (Change) Spine-McGee Pain-Barr Week 3	PA-Gaisford Primary-McGee Spine-McGee Pain-Barr	PA-Fordyce (Change) Primary-Karr (Change) Spine-McGee Pain-Barr	PA-Bienz Primary-Johnson Spine-McGee Pain-Barr	PA-Nehls (Change) Primary-McGee (Change) Spine-McGee (Change) Pain-Barr	PA-Gibas (7a - 7p) PA-Nehls (7p - 7a Change) Primary-McGee (Change) Spine-McGee (Change) Pain-Barr Trauma-Goertzen





Mobile Schedule Sync

6 am	Primary Call	Pain Call-Ba	Primary Call	Pain Call-Ka	Primary Call	Pain Call-Ka	Primary Call	Pain Call-Ka
	Trauma Call		Spine Call-V	Paint Call No	Spine Call-V	Fam Car Ke	Spine Call-V	Faiti Call Ka
7 00		Spine Call-V	gastanas comme		- Control of the Cont		E-Control Control	
1				Parkview Wt		Parkview	Parkview	
8 00			ONE Parkview Hospital Clini ONE Parkview Hospital Clini	c Whitley	AM admit Parkview Regional	Regional Medical Center Parkview Reç	Ortho Hospital Surgery Schedule Parkview	AM admit Parkview Ortho Hospital
900					Destroison Carri	- AM admit	Ortho Hospital Surgery	
10 00					Parkview Regi Center Surger		Schedule	AM admit Parkview Ortho Hospital
11 ⁰⁰								
12 ^{pm}					Out Post Call out of office			- Out Patient Parkview Ort
1 00								
2 00								- Out Parkview Ort
3 00								Parkview Ort







Pre Clinic Conversations

- Goals
- Staffing
- Clinic Space
- Guidelines
- Advertising
- Reporting







Advertising



Billboards



Pandora

Referring Providers

Sandwich Board

Social Media 🚮 💆









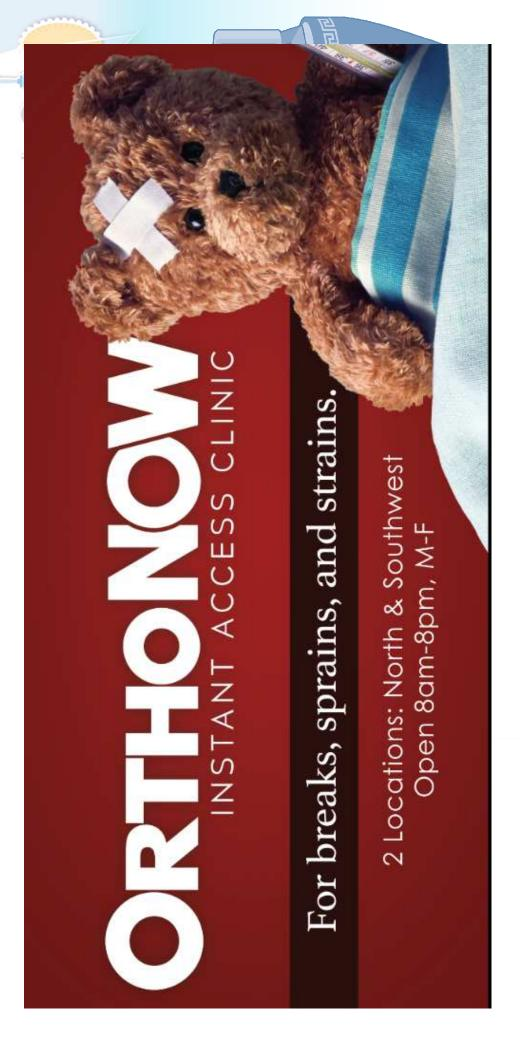














Centricity® healthcare usergroup







Our OrthoNOW team is here when those unexpected winter accidents happen! Our walk-in clinics are open 8am-8pm Monday through Friday! http://www.orthone.com/walk-in-clinic/

Published by HeyOrca [?] - February 6 at 7:05pm - 3









ORTHO NORTHEAST

WELCOME TO THE ONE CLINTON STREET MEDICAL OFFICE

Today Is: Thursday, March 08, 2018







Pre Clinic Conversations

- Goals
- Staffing
- Clinic Space
- Guidelines
- Advertising
- Reporting







Ortho NorthEast Faci	lity Dura	ation										
Appt Type	(AII)											
Appt Start	(AII)											
Week Number	(AII)											
Years2	2017											
	Month 🔻											
	Average	of Dura	tion									
Row Labels	- ▼ Jan	Feb	Mar	Apr	May	Jun	Jul	Aug	Sep	Oct	Nov	Dec
ONE Clinton Street Medical Office	c e											
Monday	41.41	41.18	46.86	45.84	47.37	47.41	55.09	50.69	46.95	46.46	45.78	44.14
Tuesday	45.27	43.90	39.85	51.10	49.74	42.90	44.97	46.34	46.05	41.29	43.72	40.86
Wednesday	48.23	48.14	47.53	45.54	47.71	49.49	45.29	44.59	43.49	45.07	48.82	46.47
Thursday	47.44	48.08	50.94	48.43	45.90	49.85	48.83	48.30	49.69	53.01	47.50	45.83
Friday	54.74	49.26	48.73	51.90	43.15	49.76	50.46	58.66	49.64	52.34	46.61	46.48
ONE North Medical Office												
Monday	59.50	58.85	57.82	56.85	56.15	55.85	56.22	59.38	59.41	52.38	54.21	56.81
Tuesday	54.93	52.55	54.73	59.03	54.00	49.88	52.00	55.74	53.69	51.18	55.00	51.75
Wednesday	52.34	51.00	51.64	56.05	51.91	56.01	54.42	56.01	53.37	49.85	49.84	48.80
Thursday	57.54	55.62	57.29	60.37	55.71	57.53	54.59	55.30	59.15	57.71	59.04	50.11
Friday	58.21	54.92	55.30	52.90	51.35	56.62	53.22	58.12	53.34	53.20	54.10	48.56
ONE Southwest Medical Office												
Monday	50.46	50.38	56.41	52.32	51.64	51.10	50.65	52.65	56.33	54.31	50.23	48.80
Tuesday	53.53	51.95	53.67	55.40	54.53	53.09	49.75	54.39	54.48	51.22	44.09	43.32
Wednesday	47.71	46.86	52.90	50.67	50.98	50.85	51.58	44.39	50.48	47.95	47.83	51.82
Thursday	47.82	48.44	45.74	47.44	45.27	48.27	47.26	50.06	49.27	46.94	52.50	49.26
Friday	48.41	49.59	41.07	51.57	45.97	42.74	45.92	44.18	47.52	42.84	46.26	44.19
Grand Total	52.37	50.85	51.88	53.54	51.15	51.65	51.43	52.70	51.99	50.09	50.75	48.62



Monitor Appointment Duration





OrthoNOW Lobby Wai	t Times					
	Column Labels					
	(blank)		Long Wait		Total Avg Duration	Total Patient Count
Row Labels	Avg Duration	Patient Count	Avg Duration	Patient Count		
□ OrthoNOW	11.6	1,441	52.0	376	20.0	1,817
□ Oct	12.3	664	52.4	245	23.1	909
Chambers PA, Jodi L	9.7	22			9.7	22
Knisely PA, Jason P	10.6	188	52.1	49	19.1	237
Heminger PA-C, Crystal R	14.7	131	59.0	95	33.4	226
Cordes PA, Karl	12.5	172	47.5	61	21.7	233
Sloan PA, Brittney	12.6	142	44.4	40	19.5	182
Tobin PA, Jennifer L	11.2	9			11.2	9
■Nov	11.6	540	51.5	118	18.7	658
Knisely PA, Jason P	11.9	146	43.7	23	16.2	169
Heminger PA-C, Crystal R	11.9	115	57.7	43	24.3	158
Cordes PA, Karl	11.3	129	42.8	22	15.9	151
Sloan PA, Brittney	11.0	139	47.8	20	15.6	159
Tobin PA, Jennifer L	16.3	11	68.8	10	41.3	21
⊟ Dec	9.9	237	48.7	13	11.9	250
Knisely PA, Jason P	8.1	57	43.0	2	9.3	59
Heminger PA-C, Crystal R	10.7	56	46.8	5	13.6	61
Cordes PA, Karl	11.5	47	31.0	1	11.9	48
Sloan PA, Brittney	7.5	53	46.0	1	8.2	54
Tobin PA, Jennifer L	14.5	24	59.0	4	20.8	28
Grand Total	11.6	1,441	52.0	376	20.0	1,817







Sum of DailyAvg Column Labels II as Labels II a															
Clinton Total Image: Clinton Total Incorday Friday Tuesday Wednesday Thursday Friday 16.0 17.8 15.8 87.0 4.3 3.0 2.7 5.7 5.7 16.0 17.8 15.8 87.0 4.3 3.0 2.7 5.3 5.0 4.3 4.8 5.8 <t< th=""><th>AVERAGE 0</th><th>RTHONOV</th><th>N AP</th><th>POINT</th><th>MENTS PE</th><th>R DAY</th><th>BY L</th><th>OCATION</th><th></th><th></th><th></th><th></th><th></th><th></th><th></th></t<>	AVERAGE 0	RTHONOV	N AP	POINT	MENTS PE	R DAY	BY L	OCATION							
Clinton Total □ SW Tuesday Wednesday Thursday Friday Monday Tuesday Wednesday Thursday Friday 16.0 15.8 15.8 87.0 4.3 3.0 2.7 5.7 5.7 16.0 16.0 17.8 15.8 87.0 4.3 3.0 2.7 5.7 5.7 16.0 13.3 16.5 17.3 92.5 7.3 5.0 4.3 4.8 5.8 5.8 16.0 13.3 16.5 17.3 92.5 7.3 5.0 4.8 5.8															
Clinton Total SM J Monday Tuesday Wednesday Thursday Friday Friday Monday Tuesday Wednesday Thursday Friday Friday Translational Print Pri	Sum of DailyAvg	Column Labe	II SI												
Image: Monday Tuesday Wednesday Thursday Friday Monday Tuesday Wednesday Thursday Friday Monday Tuesday Wednesday Thursday Friday Friday Monday Tuesday Wednesday Thursday Friday Friday Friday Monday Tuesday Wednesday Thursday Friday Frida		□ Clinton						Clinton Total	MS ⊟				S	W Total	Grand Total
21.5 16.0 16.0 17.8 15.8 87.0 4.3 3.0 2.7 5.7 5.7 29.5 16.0 13.3 16.5 17.3 92.5 7.3 5.0 4.3 4.8 5.8 31.5 15.8 17.0 17.2 18.2 99.7 8.5 6.5 4.8 6.0 7.8 30.3 26.5 21.8 17.3 112.5 12.0 7.8 6.0 7.8 8.7 7.3 8.3 38.8 30.2 23.4 17.8 23.0 112.5 12.0 7.8 8.7 7.3 8.3 48.5 25.0 26.0 27.8 141.3 14.3 10.0 6.3 11.8 9.2 48.5 22.7 30.8 31.0 26.8 159.7 18.3 7.7 12.0 10.0 11.3 45.3 28.8 27.6 25.6 30.0 157.3 14.0 11.8 6.5 8.5 11.0 45.8 28.0 28.0 25.5 29.4 179.9 14.0 <th></th> <th>Monday</th> <th>F</th> <th>uesday M</th> <th>/ednesday T</th> <th>_</th> <th>riday</th> <th></th> <th>Monday T</th> <th>uesday V</th> <th>Vednesday T</th> <th>hursday F</th> <th>riday</th> <th></th> <th></th>		Monday	F	uesday M	/ednesday T	_	riday		Monday T	uesday V	Vednesday T	hursday F	riday		
21.5 16.0 16.0 17.8 15.8 87.0 4.3 3.0 2.7 5.8 5	□ 2017														
29.5 16.0 13.3 16.5 17.3 92.5 7.3 5.0 4.3 4.8 5.8 31.5 15.8 17.0 17.2 18.2 99.7 8.5 6.5 4.8 6.0 7.8 30.3 26.5 21.8 17.0 17.2 18.2 99.7 8.5 6.5 4.8 6.0 7.8 38.8 26.5 21.8 16.8 17.3 112.5 12.0 7.8 8.7 7.7 7.3 8.3 48.5 22.7 30.8 27.6 27.8 141.3 14.3 10.0 6.3 11.8 9.2 45.3 22.7 30.8 31.0 26.8 159.7 18.3 7.7 12.0 10.0 11.3	Jan		21.5	16.0	16.0	17.8	15.8	87.0	4.3	3.0	2.7	5.7	5.7	21.2	108.2
31.5 15.8 17.0 17.2 18.2 99.7 8.5 6.5 4.8 6.0 7.8 30.3 26.5 21.8 16.8 17.3 112.5 12.0 7.8 8.7 7.3 8.3 38.8 30.2 23.4 17.8 23.0 133.1 9.3 9.0 8.4 5.5 7.5 48.5 24.8 25.0 26.0 27.8 141.3 10.0 6.3 11.8 9.2 48.5 22.7 30.8 31.0 26.8 159.7 18.3 7.7 12.0 10.0 11.3 45.3 22.7 30.8 27.6 30.0 157.3 160.0 10.6 9.6 6.6 9.0 45.3 28.8 27.6 25.6 30.0 157.3 160.3 16.0	Feb		29.5	16.0	13.3	16.5	17.3	92.5	7.3	5.0	4.3	4.8	5.8	27.0	119.5
30.3 26.5 21.8 16.8 17.3 112.5 12.0 7.8 8.7 7.3 8.3 38.8 30.2 23.4 17.8 23.0 133.1 9.3 9.0 8.4 5.5 7.5 48.5 24.8 25.0 26.0 27.8 141.3 10.0 6.3 11.8 9.2 48.5 22.7 30.8 31.0 26.8 157.3 16.0 10.6 9.6 9.0 11.3 45.3 22.7 28.8 27.6 26.6 30.0 157.3 16.0 10.6 9.6 9.6 9.0 45.8 28.0 28.0 26.5 29.4 179.9 14.0 11.8 6.5 8.5 10.5 45.8 28.0 28.0 28.0 26.5 32.0 160.3 160.3 6.8 6.8 8.0 5.3 38.3 25.0 29.0 27.5 28.7 13.6 28.0 6.5 8.0 8.8 6.8 8.0 5.3 45.8 23.0 20.0 27.	Mar		31.5	15.8	17.0	17.2	18.2	99.7	8.5	6.5	4.8	0.9	7.8	33.6	133.3
38.8 30.2 23.4 17.8 23.0 133.1 9.9 8.4 5.5 7.5 37.8 24.8 25.0 26.0 27.8 141.3 14.3 10.0 6.3 11.8 9.2 48.5 22.7 30.8 31.0 26.8 159.7 18.3 7.7 12.0 10.0 11.3 9.0 45.3 28.7 27.6 25.6 30.0 157.3 16.0 10.6 9.6 6.6 9.0 9.	Apr		30.3	26.5	21.8	16.8	17.3	112.5	12.0	7.8	8.7	7.3	8.3	43.9	156.4
37.8 24.8 25.0 26.0 27.8 141.3 14.3 10.0 6.3 11.8 9.2 48.5 22.7 30.8 31.0 26.8 159.7 18.3 7.7 12.0 10.0 11.3 45.3 22.7 25.6 30.0 157.3 16.0 10.6 9.6 9.0 9.0 52.0 39.5 27.6 25.6 30.4 179.9 14.0 11.8 6.5 8.5 11.0 45.8 28.0 28.0 26.5 32.0 160.3 16.2 6.8 10.5 9.5 10.5 38.3 25.0 23.2 18.5 23.7 128.6 14.0 8.8 6.8 8.0 5.3 34.5 23.0 20.0 23.0 13.0 113.5 10.5 6.5 4.0 25.5 8.5 453.6 296.2 279.5 274.1 1,565.3 144.5 93.3 84.4 86.1 90.7 5 65	May		38.8	30.2	23.4	17.8	23.0	133.1	9.3	9.0	8.4	5.5	7.5	39.7	172.8
48.5 22.7 30.8 31.0 26.8 159.7 18.3 7.7 12.0 10.0 11.3 45.3 28.8 27.6 25.6 30.0 157.3 16.0 10.6 9.6 6.6 9.0 52.0 39.5 28.6 25.5 29.4 179.9 14.0 11.8 6.5 8.5 11.0 45.8 28.0 28.0 26.5 32.0 160.3 160.3 16.2 6.8 10.5 9.5 10.5 38.3 25.0 23.2 18.5 23.7 128.6 14.0 8.8 6.8 8.0 5.3 34.5 23.0 20.0 23.0 13.0 113.5 10.5 6.5 4.0 2.5 8.5 8.5 453.6 296.2 279.5 262.1 274.1 1,565.3 444.5 93.3 84.4 86.1 97.7 57 57 57	Jun		37.8	24.8	25.0	26.0	27.8	141.3	14.3	10.0	6.3	11.8	9.5	51.5	192.8
45.3 28.8 27.6 25.6 30.0 157.3 16.0 10.6 9.6 6.6 9.0 52.0 39.5 33.5 25.5 29.4 179.9 14.0 11.8 6.5 8.5 11.0 45.8 28.0 28.0 26.5 32.0 160.3 160.3 16.2 6.8 10.5 9.5 10.5 38.3 25.0 23.2 18.5 23.7 13.0 113.5 10.5 6.5 4.0 2.5 8.5 453.6 296.2 279.5 262.1 274.1 1,565.3 144.5 93.3 84.4 86.1 90.7 5	luf		48.5	22.7	30.8	31.0	26.8	159.7	18.3	7.7	12.0	10.0	11.3	59.2	218.8
52.0 39.5 33.5 25.5 29.4 179.9 14.0 11.8 6.5 8.5 11.0 45.8 28.0 28.0 26.5 32.0 160.3 16.2 6.8 10.5 9.5 10.5 38.3 25.0 23.2 18.5 23.7 128.6 14.0 8.8 6.8 8.0 5.3 34.5 23.0 20.0 23.0 13.0 113.5 10.5 6.5 4.0 2.5 8.5 8.5 453.6 296.2 279.5 262.1 274.1 1,565.3 144.5 93.3 84.4 86.1 99.7 5	Aug		45.3	28.8	27.6	25.6	30.0	157.3	16.0	10.6	9.6	9.9	9.0	51.8	209.1
45.8 28.0 28.0 26.5 32.0 160.3 160.3 16.2 6.8 10.5 9.5 10.5 38.3 25.0 23.2 18.5 23.7 128.6 14.0 8.8 6.8 8.0 5.3 34.5 23.0 20.0 23.0 13.0 113.5 10.5 6.5 4.0 2.5 8.5 453.6 296.2 279.5 262.1 274.1 1,565.3 144.5 93.3 84.4 86.1 99.7	Sep		52.0	39.5	33.5	25.5	29.4	179.9	14.0	11.8	6.5	8.5	11.0	51.8	231.7
38.3 25.0 23.2 18.5 23.7 128.6 14.0 8.8 6.8 8.0 5.3 34.5 23.0 20.0 23.0 13.0 113.5 10.5 6.5 4.0 2.5 8.5 453.6 296.2 279.5 262.1 274.1 1,565.3 144.5 93.3 84.4 86.1 99.7	Oct		45.8	28.0	28.0	26.5	32.0	160.3	16.2	6.8	10.5	9.5	10.5	53.5	213.8
34.5 23.0 20.0 23.0 13.0 113.5 10.5 6.5 4.0 2.5 8.5 453.6 296.2 279.5 262.1 274.1 1,565.3 144.5 93.3 84.4 86.1 99.7	Nov		38.3	25.0	23.2	18.5	23.7	128.6	14.0	8.8	6.8	8.0	5.3	42.9	171.5
453.6 296.2 279.5 262.1 274.1 1,565.3 144.5 93.3 84.4 86.1 99.7	Dec		34.5	23.0	20.0	23.0	13.0	113.5	10.5	6.5	4.0	2.5	8.5	32.0	145.5
	Grand Total	•	453.6	296.2	279.5	262.1	274.1	1,565.3	144.5	93.3	84.4	86.1	7.66	508.0	2,073.3



ORTHONOW APP	POINTMENTS BY HOUR BY	LOCATION	
Years	2018		
Months	Jan 📑		
Days	(AII)		
Count of Patient Name	Column Labels		
Row Labels	ONE Clinton Street Medical Office	ONE Southwest Medical Office	Grand Total
8 AM	38	9	47
9 AM	48	18	66
10 AM	56	4	60
11 AM	52	9	61
12 PM	31	16	47
1 PM	44	13	57
2 PM	34	8	42
3 PM	45	8	53
4 PM	50	17	67
5 PM	46	13	59
6 PM	39	17	56
7 PM	23	12	35
Grand Total	506	144	650





ORTHO NOW VISITS RESULTING IN SURGERIES

Row Labels 🔻	Num Surgeries
□ 2017	
Jan	5
Feb	4
Mar	6
Apr	4
May	8
Jun	10
Jul	11
Aug	26
Sep	26
Oct	40
Nov	19
Dec	15
Grand Total	174









<u>:</u>

Subject: OrthoNOW Surgeries was executed at 3/5/2018 6:00:06 AM

Ortho NOW Surgeries as of 3/5/2018

Patient was first seen at OrthoNOW, had surgery within the following year, and the surgery was in the past 3 months.

Surgeon	Patient Count	Patient Count Surgery Revenues	Avg Days to Surgery
Hartzell	13		87.8
Smith	60		86.3
Lee	14		91.3
McGee	4		119.8
Conner	12		110.3
Ghori	E		154.0
Кат	10		104.2
LaSalle	13		56.6
Goertzen	10		110.7
Pritchard	10		103.8
Heisler	18		53.8
Gemlick	9		114.3
DeDoes	9		130.2
Kulkarni	22		122.6



From:

Sent: Monday, March 5, 2018 6:00 AM

: | | Subject: OrthoNOW Unique Patients was executed at 3/5/2018 6:00:06 AM

OrthoNOW Unique Patients as of 3/5/2018

Patients seen in the past 3 months

Unique OrthoNOW Patients

90





Daily Email

From:

Sent: Tuesday, February 20, 2018 7:58 PM

To:

Subject: SW WIC 2/20/18 Total patients (11) Walk ins (10) After 4:30 (4)

Total Patients-11

Scheduled-1

Walk ins-10

AM-4

PM-6

Last pt was seen at 7:15 pm. 4 pt's after 4:30.

NOT SEEN- (patient name)

Do not treat condition/ Broken ribs. Patient referred to ER.





Automated Emails

_				-				C 0 /	10/0010	
1	odav	'c ()nen	Evening	Annon	ntments	25 0	# 3 /	13/2018	
•	ouay	5	pen	Lvennig	Tippon	uments	aso	1 3/	15/2010	

Counter	Provider
1	Cordes
2	Heminger
1	Sloan

OrthoNOW Yesterday Appointments as of 10/3/2017

Ā	Acct Num	Patient Name	Resource	Next Appt Created By	Next Appt Date	Next Appt Resource	Next Appt Category	Next Surgery Date	Next Surgery Provider	Last Phys Appt Date
			Sloan PA, Brittney	gsanchez	10/23/2017	Lee	Doctor			3/9/2016
			Heminger PA-C, Crystal R	mhendrix	11/3/2017	Pritchard	Doctor			5/9/2011
			Heminger PA-C, Crystal R	jbure	10/16/2017	LaSalle	Doctor	11/21/2017	Johnson	9/28/2017
			Heminger PA-C, Crystal R	lrichhar	10/20/2017	Harris	Doctor			4/27/2015
			Cordes PA, Karl	kginder	10/6/2017	McGee	Doctor	10/6/2017	McGee	8/28/2017
			Sloan PA, Brittney	cconnelly	10/17/2017	Harris	Doctor			1/19/2010
			Sloan PA, Brittney	adavis	11/22/2017	Hartzell	Doctor			9/27/2017





From:

Sent: Tuesday, February 27, 2018 1:06 PM

To:

Subject: OrthoNOW Lobby Wait Times Last 3 months was executed at 2/27/2018 1:05:07 PM

Last 3 Months OrthoNOW Lobby Wait Times as of 2/27/2018

		Less than 30	0 Min Wait	Long	Wait	Tota1	Tota1
		Avg Duration	Patient Count	Avg Duration	Patient Count	Avg Duration	Patient Count
Clinton	Nov 2017	11.9	393	52.7	98	20.1	491
	Dec 2017	11.5	407	45.7	74	16.8	481
	Jan 2018	13.0	373	49.2	103	20.8	476
	Feb 2018	12.0	354	48.8	68	17.9	422
	Total	12.1	1,527	49.3	343	18.9	1,870
North	Dec 2017	27.0	1		0	27.0	1
	Total	27.0	1		0	27.0	1
sw	Nov 2017	10.7	147	45.5	20	14.9	167
	Dec 2017	9.0	133	50.9	11	12.2	144
	Jan 2018	10.3	133	37.2	9	12.0	142
	Feb 2018	10.2	116	64.3	3	11.6	119
	Total	10.1	529	46.5	43	12.8	572







Growing Pains

- Concussions
- Rib Fractures
- Terminated Patients
- Documentation
- Ramping up second clinic
- Changing Provider expectations
- Downtime busywork








Future Ideas



- Call Ahead Seating
- Online Check In
- Ramping up Second Clinic







Questions

